ASSEMBLY, WIRING, and SEALANT INSTRUCTIONS HEAVY-DUTY PROTECT-A-RAIL 1908

HARDWARE KIT

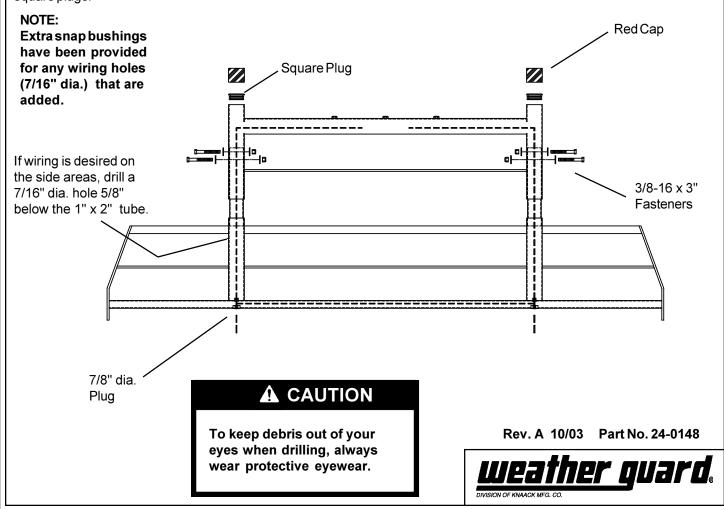
PARTS LIST

TOOLS REQUIRED

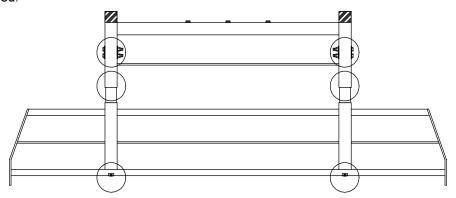
- 1 Lower Protect-A-Rail Section
- 1 Upper Protect-A-Rail Section
- 4 3/8-16 x 3" Hex Head Bolt
- 4 3/8-16 Nylon Lock Nut
- 8 3/8 Flat Washer
- 1 Tube (Black Adhesive Sealant)
- 2 Red Cap
- 2 Square Plastic Plug
- 6 7/16 Dia. Plastic Snap-In Bushing
- 2 7/8 Dia. Plastic Plugs
- 1 Tube (Cap Adhesive)

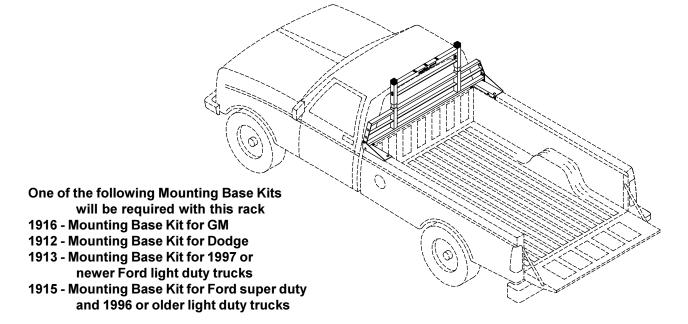
- 1/2" Open or Box End Wrench
- 9/16" Open or Box End Wrench (2)
- Electric Drill w/ 1/8" and 7/16" bits

Select the desired height of the Protect-A-Rail for your vehicle and install the four 3/8-16 x 3" fasteners. If you are installing any accessories that require wiring, two snap bushing have been installed internally to protect the wiring. Any additional holes that are added will have to have snap bushings also to protect the wiring. In the bottom of the unit you will need to install two 7/8" dia. plugs. To install wiring drill a 1/8" dia. hole in the center of the plug(s). Depending on the quantity and size of the wires this hole may have to be larger. The illustration below shows the open pathways for the wire. After wiring has been installed, insert the two square plugs into the top openings. Next apply a couple of drops of the cap adhesive (1/4 oz. tube) to the inside of the red caps and slide them down over the top of the tubes with the square plugs.



After the unit is completely wired and all fasteners are tight, you will need to apply the sealant (3 to 4 oz. tube) to all fasteners, wiring holes, and joints that would allow water into the tubing. The key areas have been circled below. You will also need to seal any additional holes you drill into the tubing. Warranty will be void if sealant is not applied to all seams, openings and fasteners. The three accessory fasteners on top of the unit are sealed, but if removed, they will need to be resealed.





- NOTICE -

Any modification or unintended use of this product shall immediately void all manufacturers warranties. Manufacturer disclaims all liability for injuries to persons or property resulting from any modification to, or unintended use of this product.

If you have any questions, please give us a call. Call Toll Free 1-800-456-7865

WEATHER GUARD® products are protected by one or more of the following trademarks: U.S. - 842268, 1661625, 1663369, 2228051, 2362167, 1750034, 2291111; Canada - 282725; U.K. - 1400720; N.Z. - 296049; Aus. - 761964;

KNAACK **COMPANY**

KNAACK MANUFACTURING COMPANY

MANUFACTURING 420 E. TERRA COTTA AVENUE - CRYSTAL LAKE, ILLINOIS, USA 60014 815-459-6020

©2003 Knaack Manufacturing Company



